

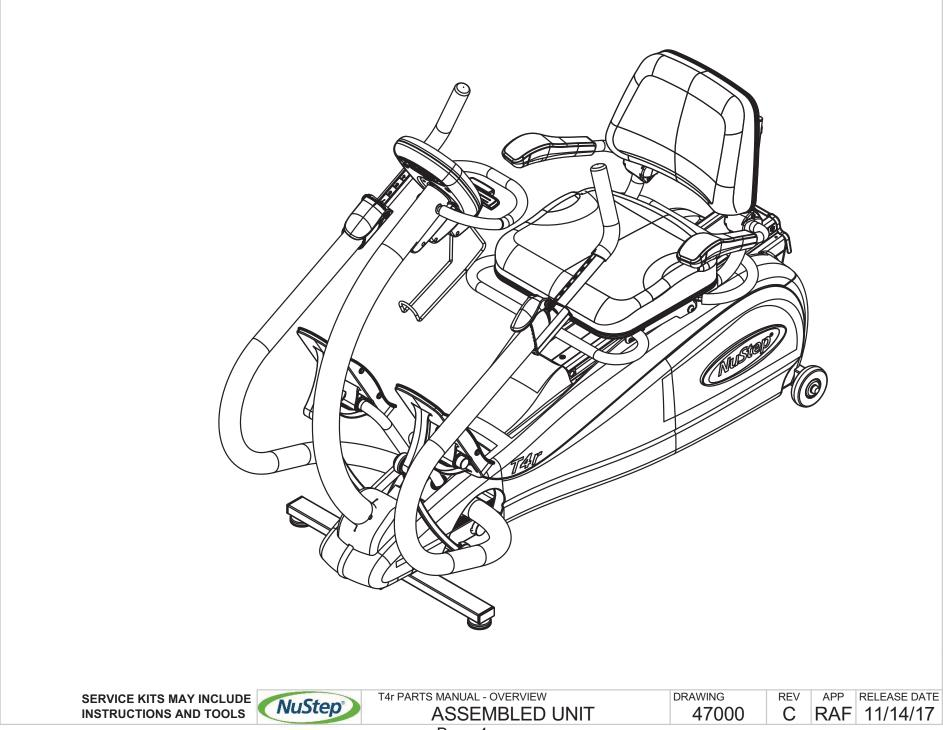
SERVICE PARTS MANUAL



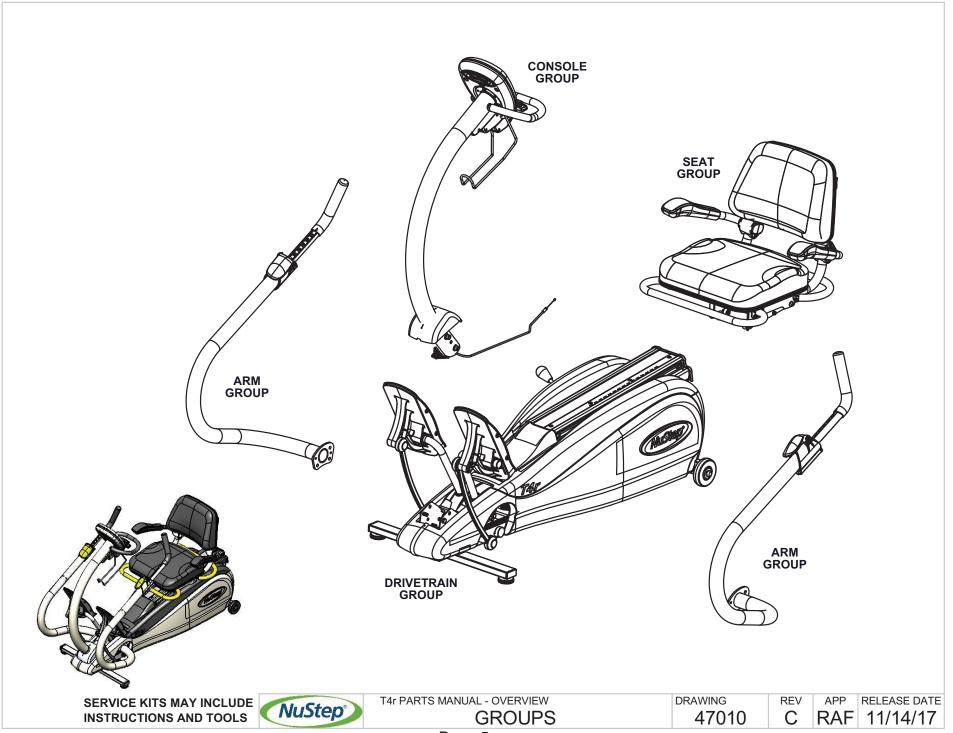


Contents

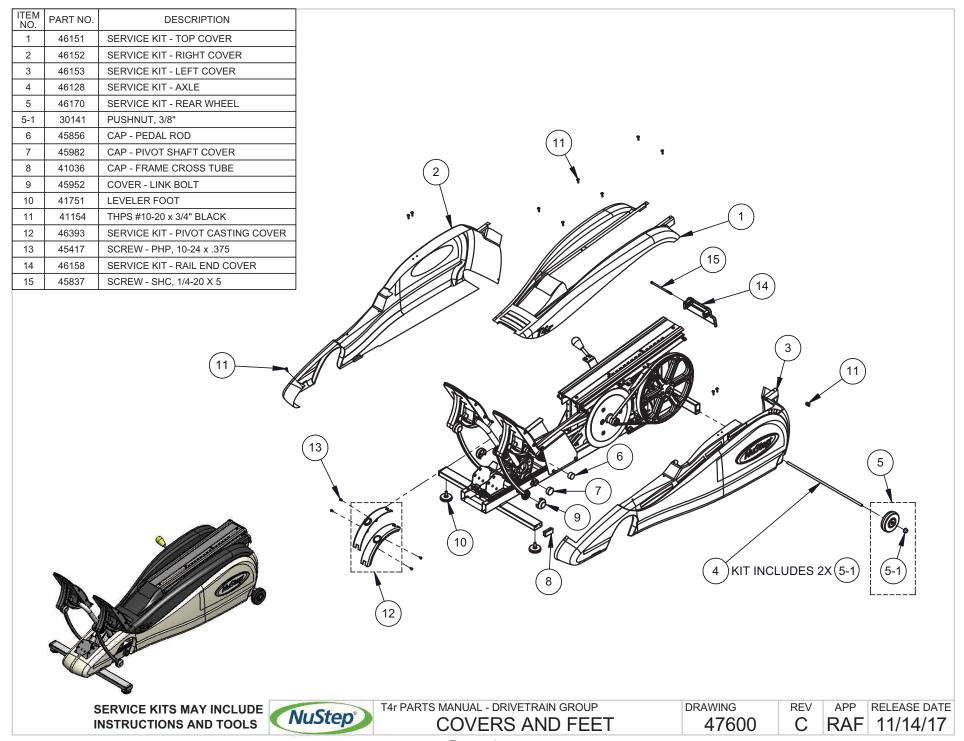
T4r Assembled View	4
Groups Breakdown	5
Covers And Leveler Feet	6
Seat And Trolley	7
Seat Upper	8
Seat Lower	9
Seat Trolley	10
Arms	11
Pedals	12
Poly-V Belt, Sheave And EC Disk	13
Seat Rail	14
Pedal Castings And Connecting Links	15
Load Level Adjuster Mechanical	16
Load Level Adjuster Electrical	17
Electrical Wiring	18
Timing Belts Drivetrain	19
Pivot Disk Drivetrain	20
Console And E-tube Version 1	21
Console And E-tube Version 2	22
Console	23



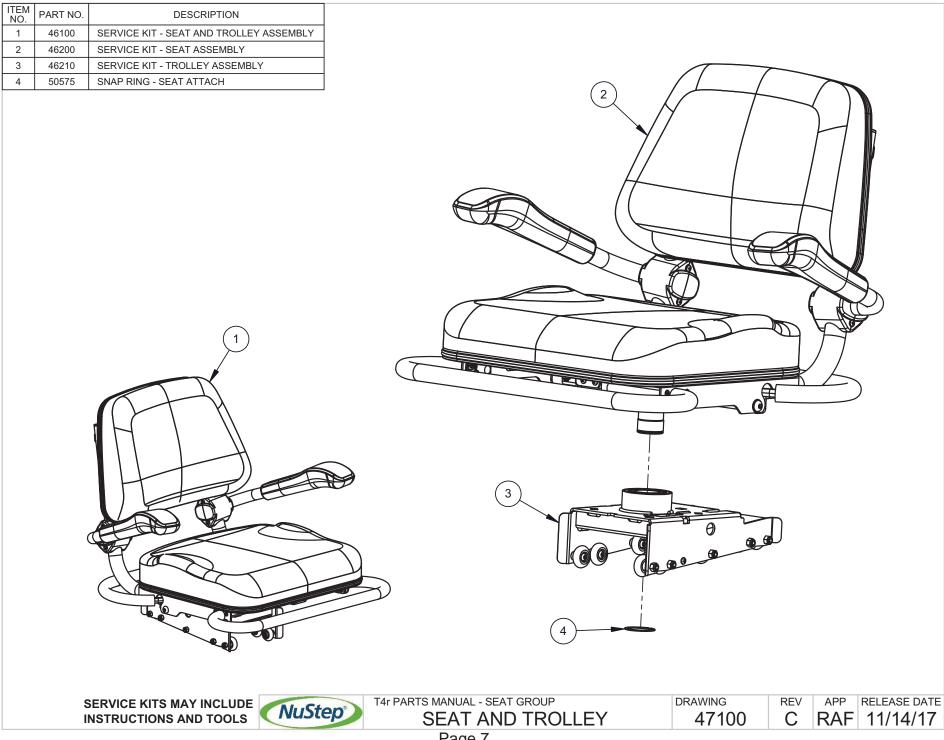
Groups Breakdown



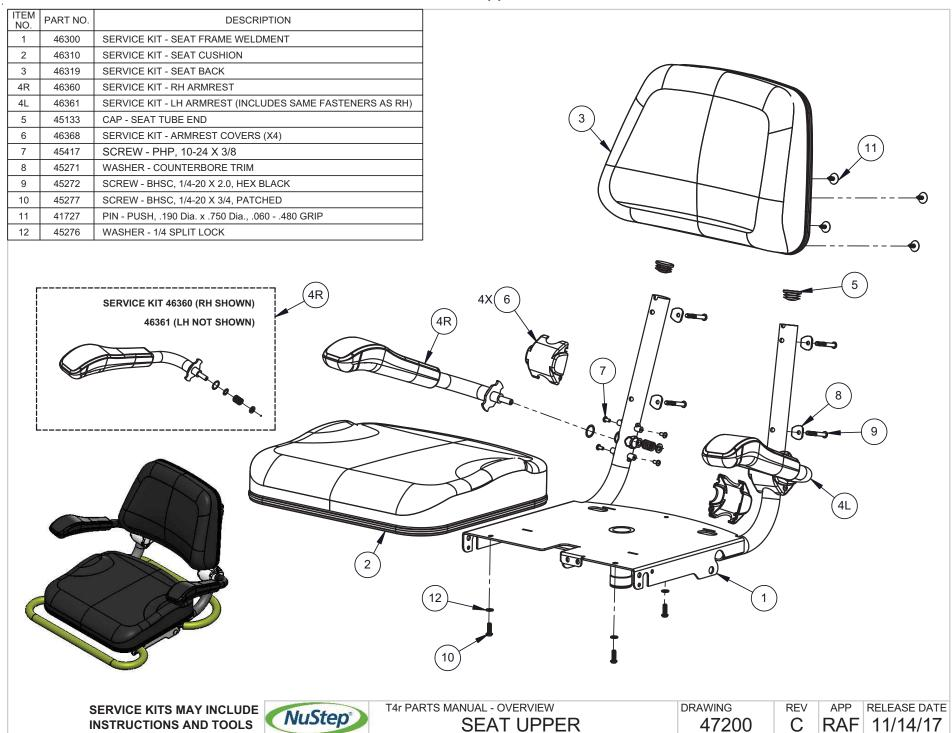
Covers And Leveler Feet



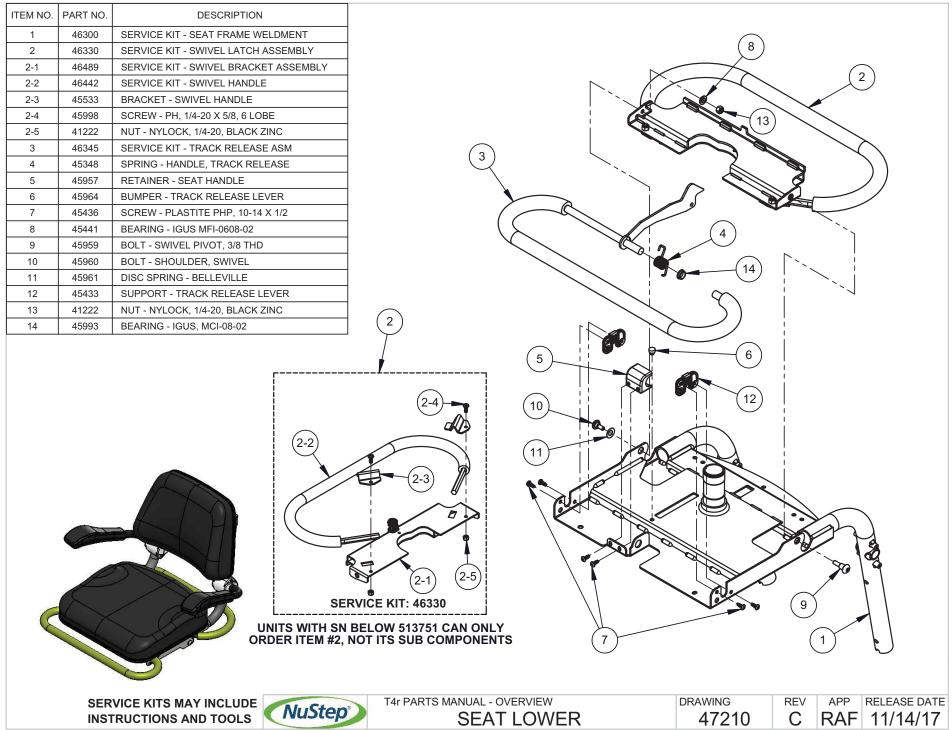
Seat And Trolley



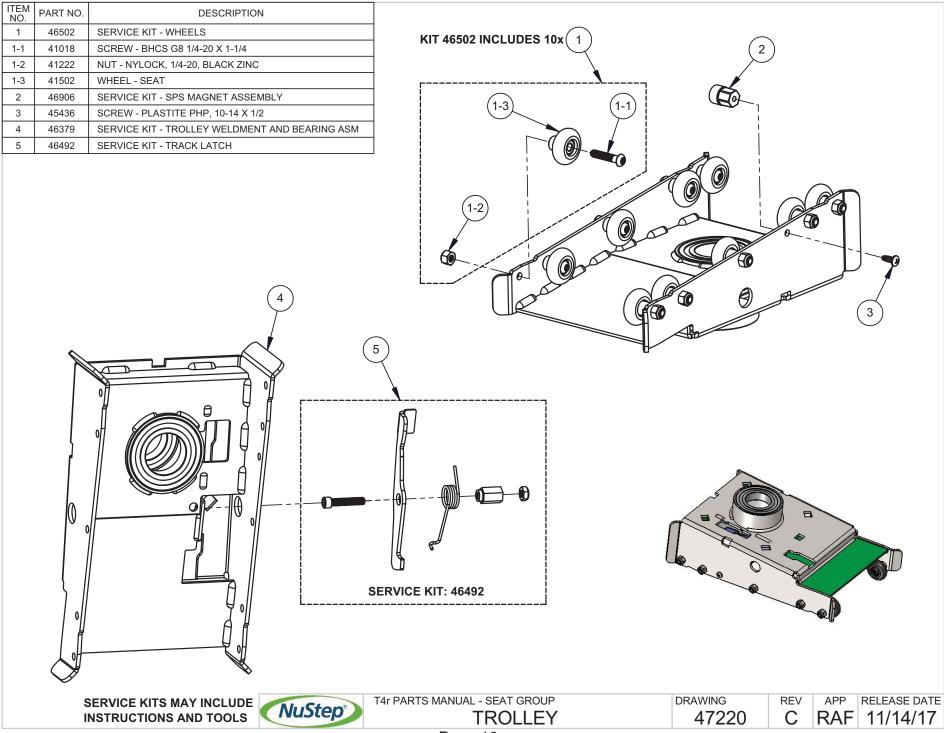
Seat Upper



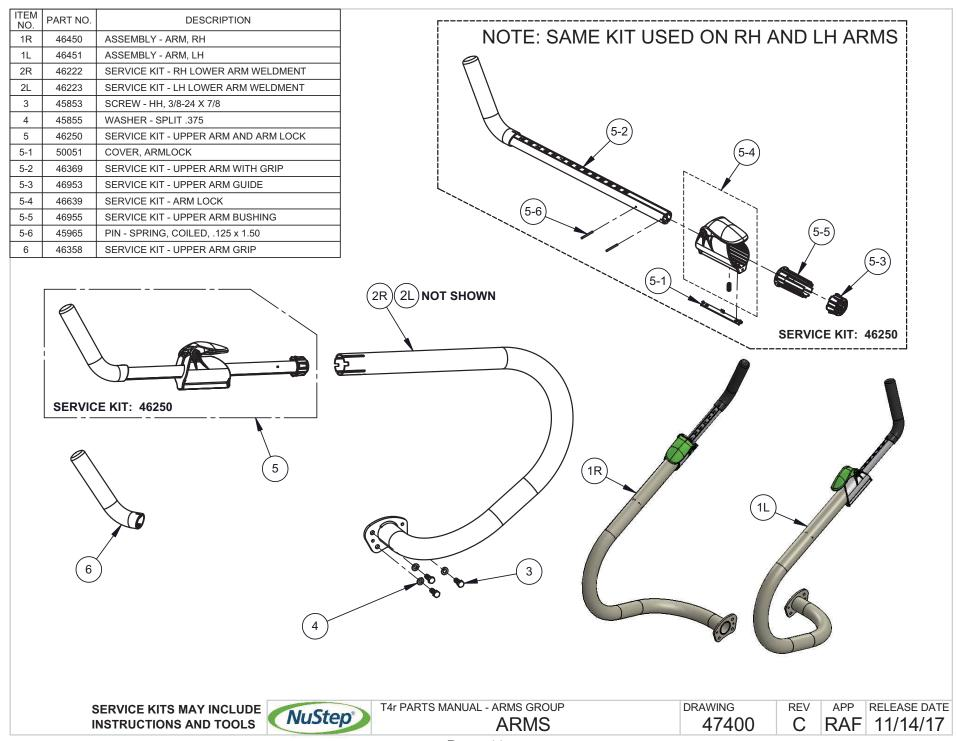
Seat Lower



Seat Trolley



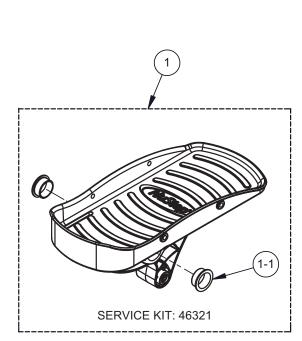
Arms

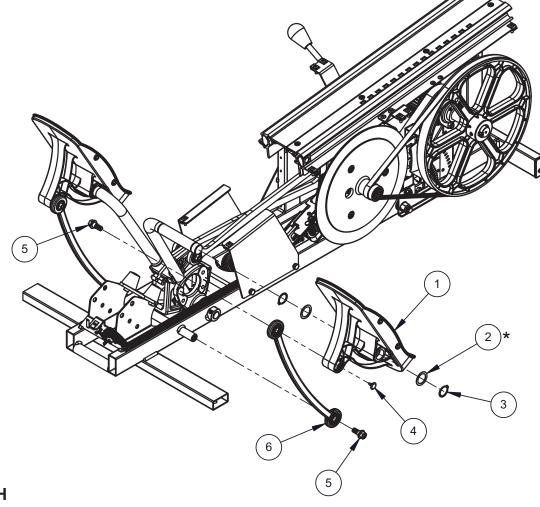


Pedals

ITEM NO.	PART NO.	DESCRIPTION
1	46321	SERVICE KIT - PEDAL ASSEMBLY
1-1	41004	BEARING - IGUS LFI-1618-08
2	45984	WASHER - THRUST, PEDAL
3	45926	SNAP RING - FOR 1" SHAFT
4	45954	PIN - PEDAL INSERT (COSMETIC)
5	45827	BOLT - SHOULDER, FLANGED HEX HEAD
6	46234	SERVICE KIT - PEDAL STABIZER LINK

MAY BE PRESENT IN 3 CONFIGURATIONS: 2 PER PEDAL (AS SHOWN), 1 PER PEDAL, COMPLETELY ABSENT





NOTE: SAME KIT USED ON RH AND LH

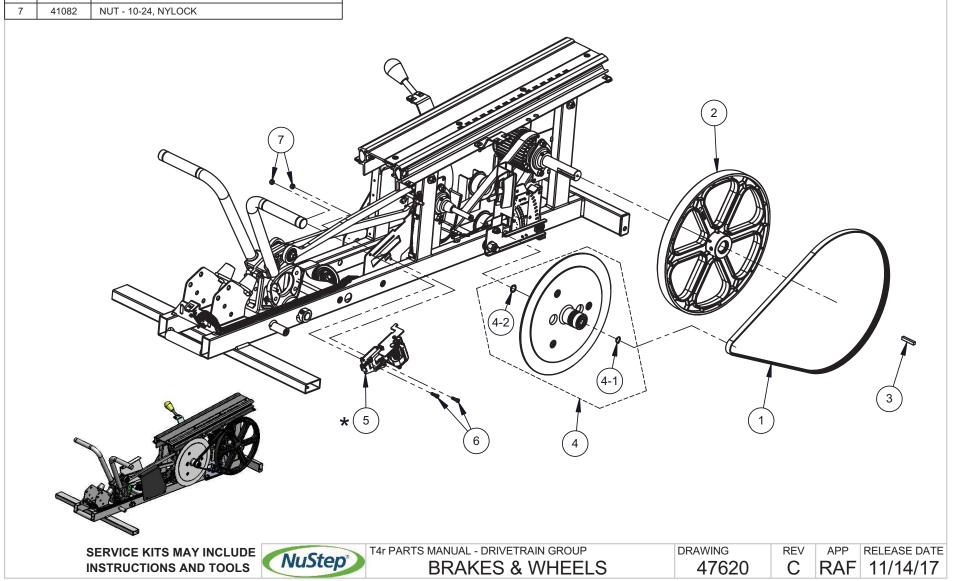
SERVICE KITS MAY INCLUDE **INSTRUCTIONS AND TOOLS**



Poly-V Belt, Sheave And EC Disk

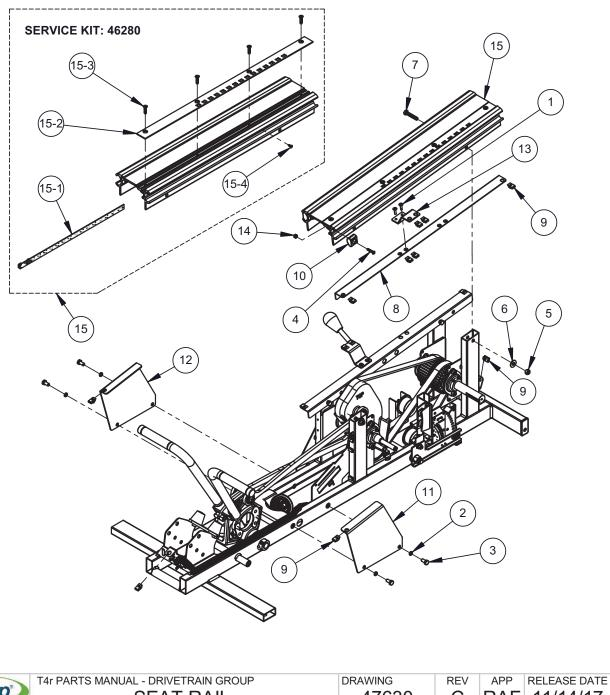
ITEM NO.	PART NO.	DESCRIPTION
1	46462	SERVICE KIT - POLY V - BELT
2	46407	SERVICE KIT - 14" PLASTIC SHEAVE
3	41088	MACHINE KEY 1/4 X 1/4 X 1-1/2"
4	46401	EC DISK KIT
4-1	41258	RETAINING RING - TAKEUP 1/2"
4-2	40333	WASHER - SPRING, 0.531X0.734
5	46780	SERVICE KIT - STRIDE LOCK BRAKE ASSEMBLY
6	45797	SCREW - SHC, 10-24 X 5/8
7	41082	NUT - 10-24, NYLOCK

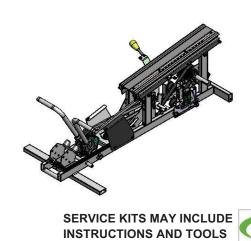
* (5) FOR UNITS WITH SERIAL NUMBERS >=511738



Seat Rail

ITEM NO	PART NO.	DESCRIPTION
1	41154	THPS #10-24 x 3/4" BLACK
2	30109	LOCKWASHER - SPLIT 5/16"
3	30104	HHCS G5 5/16"-18 x 5/8
4	45857	BH SCREW - 10-24 X 1
5	30106	LOCKNUT NI G5 5/16"-18
6	30126	WASHER - USS 5/16"
7	41218	HHCS G5 5/16"-18 x 1-3/4
8	40144	BRACKET - ANGLE COVER MOUNT
9	41156	U-NUT #10-24
10	45154	BUMPER - RAIL, FRONT
11	40137	STEP THRU SUPPORT II LH
12	40138	STEP THRU SUPPORT II RH
13	40146	BRACKET - SIDE COVER MOUNT
14	45858	NUT - 10-24, NYLOCK
15	46280	SERVICE KIT - RAIL ASSEMBLY
15-1	46602	SERVICE KIT - SEAT POSITION SENSOR PCB
15-2	46387	SERVICE KIT - LATCH PLATE
15-3	45861	SCREW - FHSC, 1/4-20 X 1, TRI LOBE
15-4	45989	PIN - SNAP LOCK 0.125 X 0.312





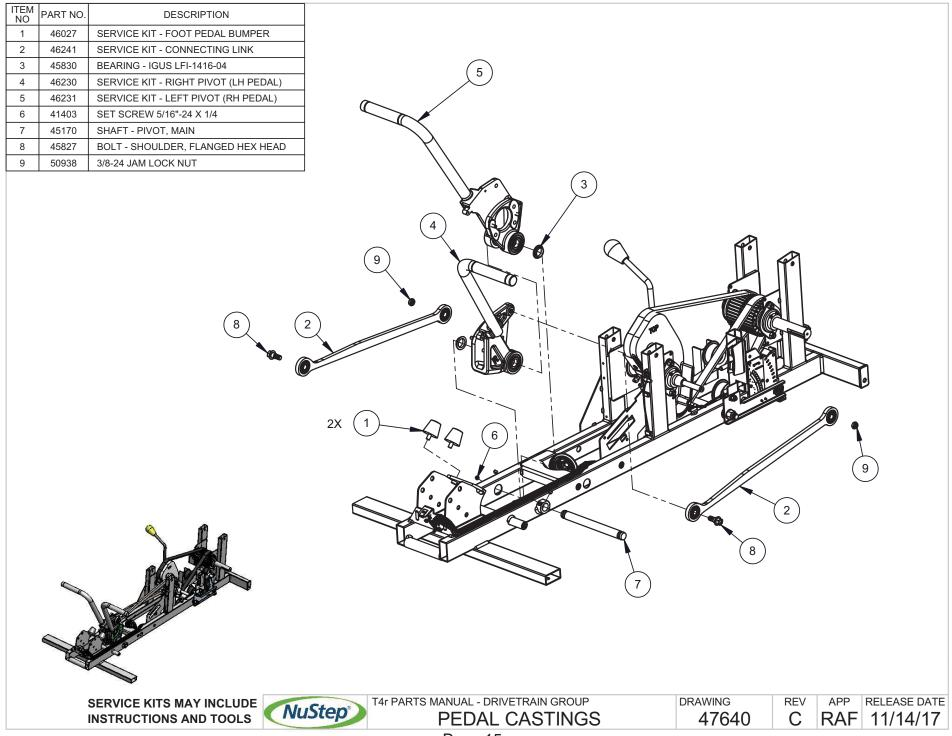
NuStep*

SEAT RAIL

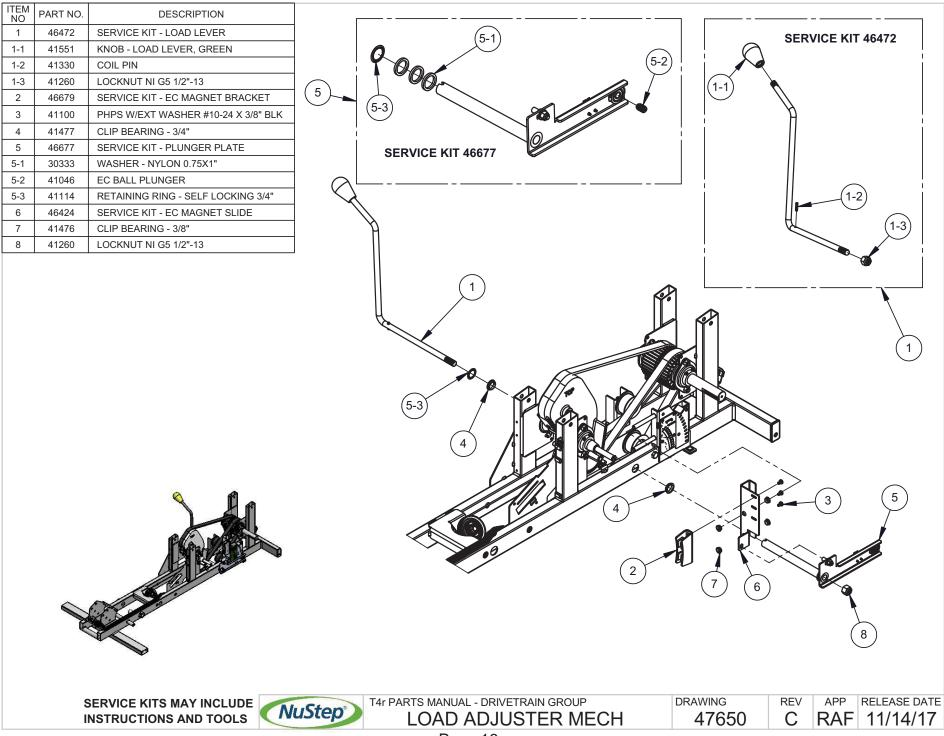
47630

RAF 11/14/17

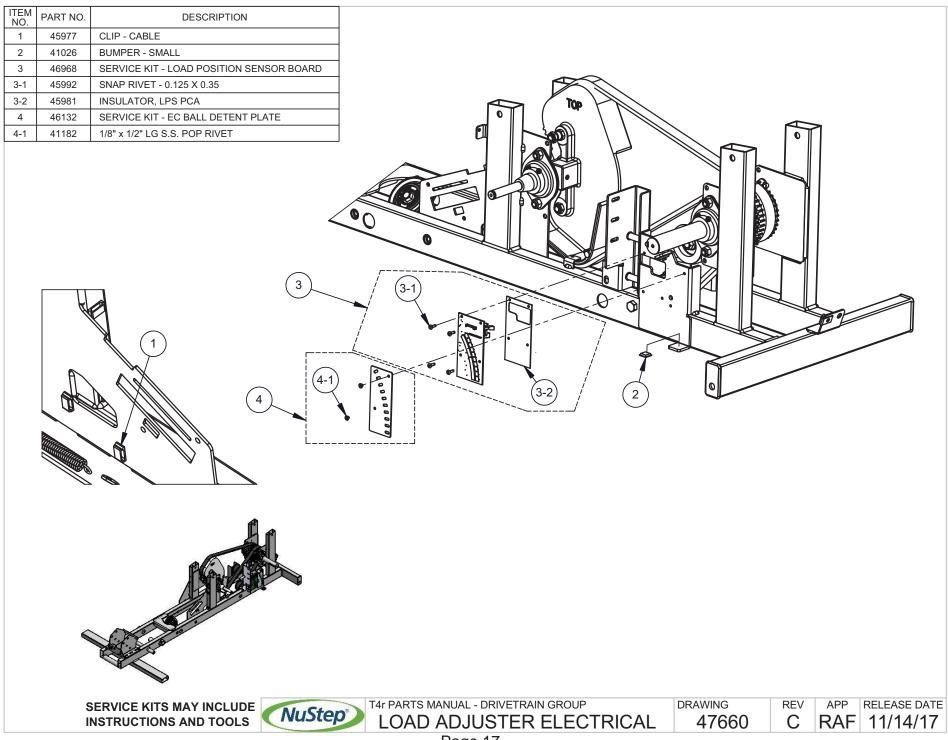
Pedal Castings And Connecting Links



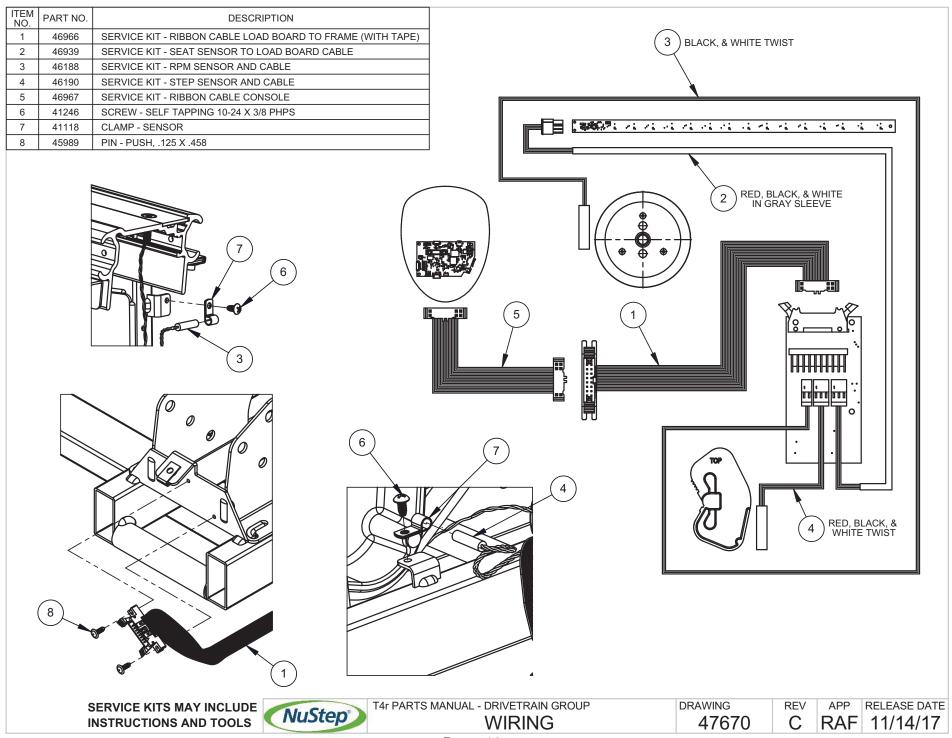
Load Level Adjuster Mechanical



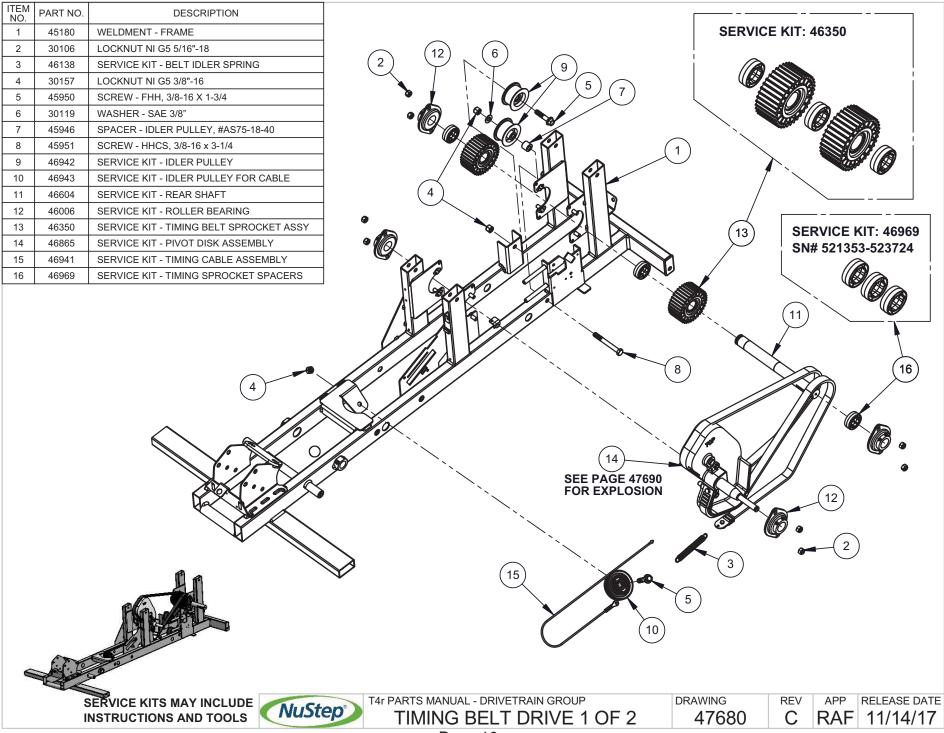
Load Level Adjuster Electrical



Electrical Wiring



Timing Belts Drivetrain

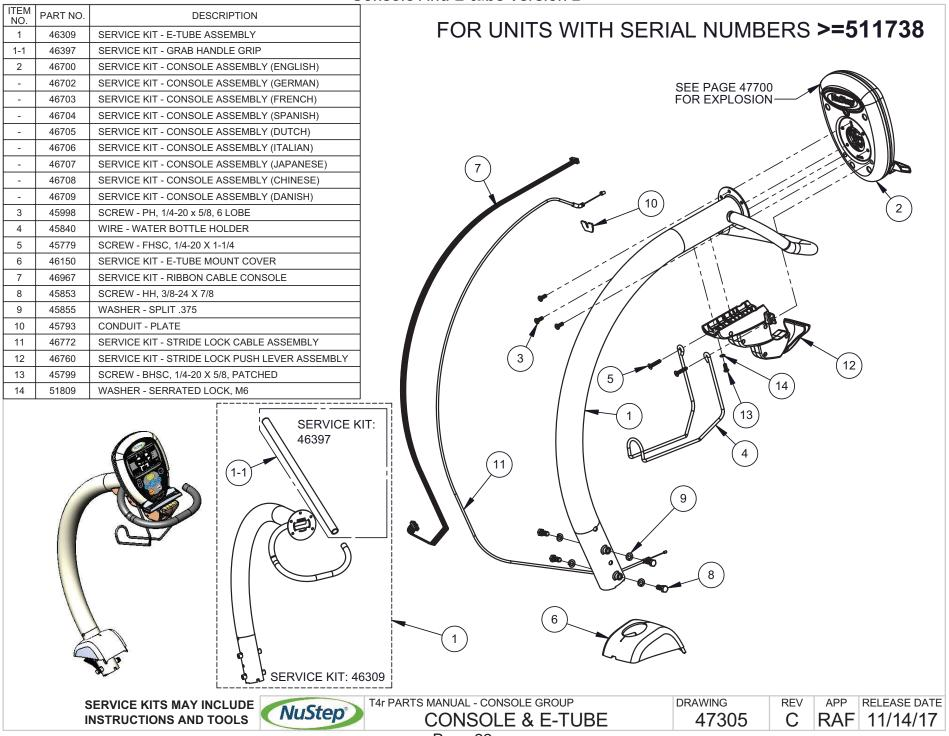


Pivot Disk Drivetrain

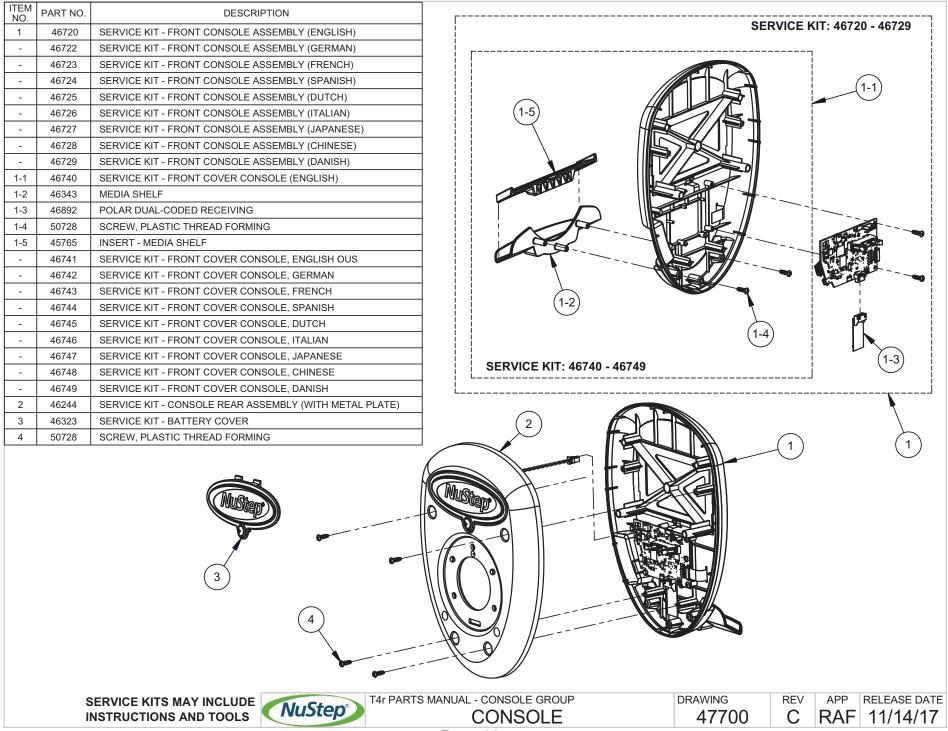
				PIVOL DISK I	Silvetiani				
ITEM NO.	PART NO.	DESCRIPTION							
1	46865	SERVICE KIT - PIVOT DISK ASSEMBL	_Y						
2	40320	BELT CLAMP - RH							
3	40322	BELT CLAMP - LH						SERVICE	KIT: 46843
4	41222	NUT - NYLOCK, 1/4-20, BLACK ZINC						\ \	1411. 40040
5	41254	SCREW - FHPS 1/4"-20 x 7/8", ZINC					7-	2)	
6	41563	1/4-20X3/4 HHCS G5, ZINC		8				(7-1)	
7	46843	SERVICE KIT - PIVOT DISK STUD		\circ					
7-1	46843	STUD - PIVOT DISK						~	(7-2)
7-2	50938	NUT - NYLOCK JAM, 3/8-24							\vee
8	46944	SERVICE KIT - RH TIMING BELT WITH	H CLAMP						
9	46945	SERVICE KIT - LH TIMING BELT WITH	1 CLAMP						
			6		7-2	7-2	7-1)	9	
		SERVICE KITS MAY INCLUDE	MuCton	T4r PARTS MANUAL -			RAWING	REV AF	
		NSTRUCTIONS AND TOOLS	NuStep	TIMING B	ELT DRIVE 2	OF 2	47690	C RA	AF 11/14/17

		Console And L-tube version i
ITEM NO.	PART NO.	DESCRIPTION
1	46309	SERVICE KIT - E-TUBE ASSEMBLY FOR UNITS WITH SERIAL NUMBERS < 511738
1-1	46397	SERVICE KIT - GRAB HANDLE GRIP
2	46700	SERVICE KIT - CONSOLE ASSEMBLY (ENGLISH)
-	46702	SERVICE KIT - CONSOLE ASSEMBLY (GERMAN)
-	46703	SERVICE KIT - CONSOLE ASSEMBLY (FRENCH)
-	46704	SERVICE KIT - CONSOLE ASSEMBLY (SPANISH)
-	46705	SERVICE KIT - CONSOLE ASSEMBLY (DUTCH)
-	46706	SERVICE KIT - CONSOLE ASSEMBLY (ITALIAN)
-	46707	SERVICE KIT - CONSOLE ASSEMBLY (JAPANESE)
-	46708	SERVICE KIT - CONSOLE ASSEMBLY (CHINESE)
-	46709	SERVICE KIT - CONSOLE ASSEMBLY (DANISH)
3	45998	SCREW - PH, 1/4-20 x 5/8, 6 LOBE
4	45840	WIRE - WATER BOTTLE HOLDER
5	45779	SCREW - FHSC, 1/4-20 X 1-1/4
6	46150	SERVICE KIT - E-TUBE MOUNT COVER
7	46967	SERVICE KIT - RIBBON CABLE CONSOLE
8	45853	SCREW - HH, 3/8-24 X 7/8
9	45855	WASHER - SPLIT .375
		SERVICE KIT: 46309 SERVICE KIT: 46309
		SERVICE KITS MAY INCLUDE NUSTEP T4r PARTS MANUAL - CONSOLE GROUP DRAWING REV APP RELEASE DATE CONSOLE & E-TUBE 47300 C RAF 11/14/17

Console And E-tube Version 2



Console



NuStep, LLC.
5111 Venture Drive, Suite 1
Ann Arbor, MI 48108
U.S.A.
(800) 322-4434
(734) 769-4400
support@nustep.com
www.nustep.com



The information in this manual is the most current at the time of printing. Due to our commitment toward continuous improvement, specifications and descriptions are subject to change without notice. No part of this manual may be reproduced or transmitted in any form or by any means, electronic or mechanical, for any purpose without the express written permission of NuStep, LLC. © Copyright November 2017 by NuStep, LLC.

NuStep® and Transforming Lives® are registered trademarks of NuStep, LLC.

ISO 9001:2008 Registered.

Manual PN 47500 NuStep T4r Service Parts Manual, Rev C

